Question

As you enter the webinar, please think about your answer to the following question:

When preparing to teach a class for the very first time, what are three of the most important things you must do before students enter your classroom?



Virtual Virginia Outreach





Purpose

To introduce Virtual Virginia's Canvas LMS by showcasing frequently used components and instructional material.



Agenda

- 1. Introductions
- 2. Bird's-Eye-View ("Drinking from the hose!")
- 3. Using the Q&A Feature
- 4. Brief Overview of Canvas Components
- 5. Additional Resources
- 6. Wrap-Up/Questions and Answers



Quick Note: the Q&A Feature

We welcome your questions! Please be sure to ask them using the Q&A button.

Questions posted in the chat feature can become lost as more and more messages are added to the chat.



Intro Question: Steven's Answers!

... prepare the learning space!

... plan instruction (long-term & short-term)!

... set up procedures (grading, communication, classroom management)!



Homepage

- Update welcome text
- Add personalized message/photo(?)
- Add directions about how to get started



Announcements

- Provide quick info
- Direct/re-direct student attention and focus
- Modify number of announcements appearing (Settings)





Assignments



- Where graded items are sorted/classified
- Verify point values
- · Publish/unpublish
- Setting dates (due and availability)





Modules

- Instructional components
- Some portions locked
- Ability to supplement: adding specific items (assignment, quiz, page, etc).




Calendar

- Assignment dates auto-populate
- Specific items can be added ('Due this week')
- Can add item on a personalized to-do basis





Settings



- Global changes within a course
- Many are locked
- · Some can be modified
- Announcements on homepage



Show-and-Tell Break 1

Let's take a brief look at navigating/editing those course components in a demo course.



Canvas Studio

The Studio tool allows active student-teacher collaboration through video and audio media.

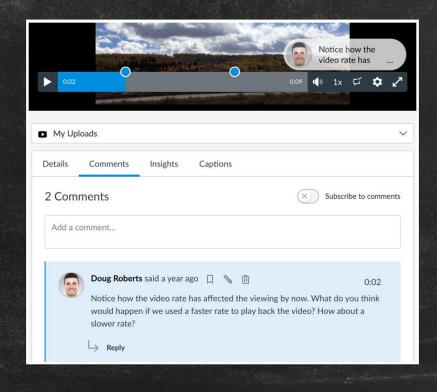
Both teachers and students can create media and can comment directly on media timelines.

The analytics function lets teachers easily see important data about student viewing behaviors (for example, how much or how little of a specific video - and when they stop viewing).

Source: https://community.canvaslms.com/docs/DOC-9669-50736467895



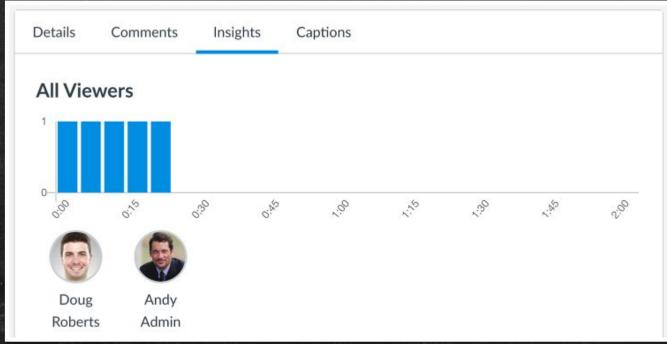
Canvas Studio: Comments





VIRGINIA DEPARTMENT #F EDUCATION

Canvas Studio: Analytics





Show-and-Tell Break 2

Let's take a look at a simple sample lesson with teacher-created Studio media.



Canvas: Ease-of-Use

- Outreach resource courses
- Template shell available
- Duplicate feature (content, quizzes, etc.)
- Google App integration
- Canvas Commons
- Dedicated Help button
- Canvas Guides resources



Purpose Revisited

To introduce Virtual Virginia's Canvas LMS by showcasing frequently used components and content-specific instructional material.



Question

How did what you saw/learned today help you answer this question (for an online teaching and learning environment)?

When preparing to teach a class for the very first time, what are three of the most important things you must do before students enter your classroom?



Crash Course Videos Guide

For teachers:

https://bit.ly/canvas-videos-teachers

For students (parents/guardians):

https://bit.ly/canvas-videos-students



Contact

Steven Sproles

steven.sproles@virtualva.org

866-605-4495

VVA Outreach PLN:

https://virtualvirginia.instructure.com/courses/505



Connect with VDOE



Twitter: @VDOE News

Facebook: @VDOENews

#VAis4Learners #EdEquityVA









Contact Information



NAME@doe.virginia.gov

www.doe.virginia.gov

Twitter: @VDOE News

Facebook: @VDOENews

#VAis4Learners #EdEquityVA







